Department of Transportation

COT Meeting December 13, 2016



AGENDA

- Approval of the Agenda
- Approval of the Minutes
- Update on Port of Wilmington Activities
- Secretary's Briefing
- Review of Public Comments from CTP Hearing
- CTP Path Forward
- Public Comment

Update on Port of Wilmington









The Port of Wilmington, Delaware Presents to

Council on Transportation (COT)








Diamond State Port Corp (DSPC)

- 1923 first ship called at the Port
- 1995 owned by the State of Delaware and operated by the DSPC
- Landlord, terminal, warehouse operator & direct employer
- Board: Five cabinet members + Co-chairs of the Bond Bill Committee sit on the DSPC board; total members - 15











Delaware's Seaport - Overview

- 400 ships & 6.8m tons annually
- Diverse cargo portfolio
- National leadership in key import/export commodities
- State investment of \$199m for port development... Port returned >\$439m in tax revenue
- Economic Impact:
 - 5,900 family sustaining regional jobs
 - \$436m in annual business revenue
 - \$41m in regional annual tax revenue
 - \$409m in personal income for State & region







Port Overview & Infrastructure

- Landlord, terminal, warehouse operator & direct employer
- 308 acres at the confluence of the Christina and Delaware Rivers
- 1st major port on Delaware River only 63 mi /4 hrs from Atlantic
- 7 ships berths for cargo operations & a multi-purpose berth – ideal for RoRo; drafts to 38 ft MLW
- 800,000 sf of cold storage in 6 warehouses
- 250,000 sf dry warehouse space with covered rail service
- 59 acres outside storage
- Foreign Trade Zone (FTZ)









Port Infrastructure



December 13, 2016





Cargo Portfolio

- Fresh tropical & deciduous fruit
- Containerized cargo
- Juice concentrate
- Vehicles & RoRo (Roll-on-Roll-off)
- Dry & liquid bulk
- Breakbulk (steel + forest products)
- Project cargo
- Wind turbine components
- Livestock

CAT





Competitive Advantages

- Supply chain logistics
 - Center of US Mid-Atlantic region
 - Overnight access to 1/3 of US & Canadian consumers
 - 6 hr round voyage savings vs.
 Phila/Camden
 - Multiple berths
 - One-quarter mile from I-495 highway
 - On-dock rail service by NS & CSXT with shared access
 - Supportive DelDOT permitting & State Trooper escort services











Moving Forward





Tomorrow is Not Today on the Same Path...



December 13, 2016





Port Cargo Statistics

				_	
Port Statistics - CY 2011-2015					
	CY 2011	CY 2012	CY 2013	CY 2014	CY 2015
Total annual vessel calls	408	382	367	367	383
CARGO MIX	Short Tons (,000s)				
Total non-containerized cargo	488	491	629	462	529
Total containerized cargo	1,750	1,872	2,002	2,169	2,269
Total dry bulk cargo	1,451	1,340	1,272	1,829	2,115
Total liquid bulk cargo	1,395	1,372	1,302	1,665	1,965
Grand Total	5,084	5,076	5,205	6,125	6,878
December 13, 2016		13		The Port of Pers	sonal Service





Truck Metrics

- Tomorrow's roadway is certainly not today's path ... it will be more congested!
- Truck gate passes truck count
 - FY 2015 159,744
 - FY 2016 166,531 plus 6,787 or 4.2%
- Truck inbound and outbound trips roadway impact
 - FY 2015 319,488
 - FY 2016 330,062 plus 13,574 or 4.2%



December 13, 2016





Capital Funding

Projects with Grant Funding (in \$'000)										
Project		Grant Funding Bond						Total		
	Federal State			Bill						
Port Security related	\$	4,812	\$	_	\$	148	\$	4,960		
Flood Abatement	\$	-	\$	712	\$	4,772	\$	5,484		
Berth 5 & 6 Rehabilitation	\$	10,000	\$	9,288	\$	294	\$	19,582		
	\$	14,812	\$	10,000	\$	5,214	\$	30,026		





Major Capital Projects

Major Current Capital Projects (in \$'000)						
Project	E	Budget	S	Spent	Balance	e
New Cranes	\$	25,450	\$ 2	20,581	\$ 4,869	9
Berths 5 & 6	\$	19,582	\$	9,396	\$ 10,18	6
Tenants improvements	\$	14,615	\$	1,928	\$ 12,68 ⁻	7
Flood Abatement	\$	5,484	\$	3,189	\$ 2,29	5
Berths 2 & 3	\$	4,500	\$	-	\$ 4,50	C
Sprinkler System upgrades	\$	1,500	\$	-	\$ 1,50	C
Warehouse B Roof	\$	1,000	\$	-	\$ 1,00	C
	\$	72,131	\$:	35,094	\$ 37,03	7






Berth 5 Reconstruction







The Port of Personal Service

December 13, 2016



Kocks Crane Parts (Beam Girders) ex HHL Mississippi (Poland)





December 13, 2016





Kocks Crane Parts (E & M Houses) in Assembly Area ex HHL Mississippi (Poland)







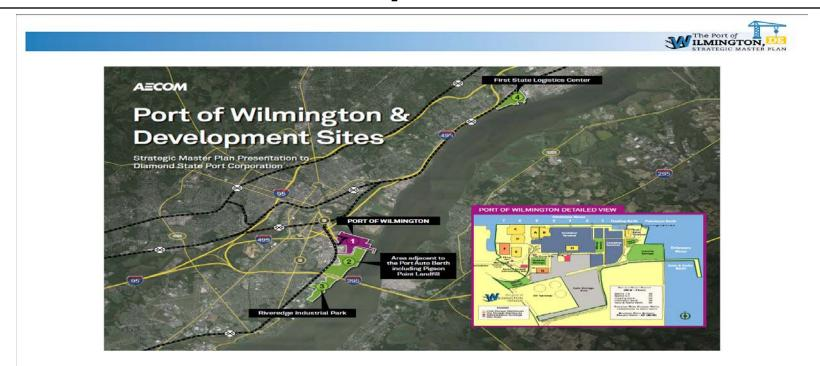
Kocks Crane Parts (Legs) ex Texel (Vietnam)







Potential Expansion Sites



December 13, 2016





Strategic Master Plan

- Existing Port capacity
 - Consulting team met with existing tenants, customers, & tenants to determine operational requirements
 - Key findings:
 - With 2 new cranes, the Port can accommodate an additional container user & new Dole calls, but after that it will be difficult to handle further organic growth
 - * Backland is also operating at-capacity for existing users, especially Dole & Chiquita
- Market Demand Forecast
 - The prospects for trade growth
 - * Positive outlook for the next 5 years with volume gains in 4% to 8% range
 - Longer term volume gains will be limited to 2% yearly, owing to changing demographics & customer behaviors





SMP Alternative – Expand Existing Port



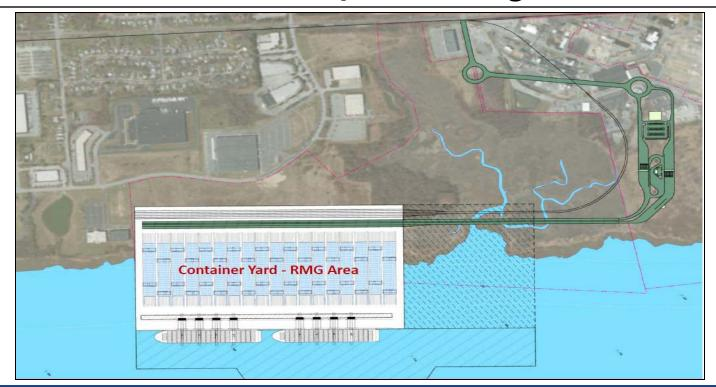
December 13, 2016







SMP Alternative – Expand Existing Port + Riveredge Terminal



Objectives

Create new container terminal to capture projected growth of container traffic at Riveredge Rail connection to double-stack clearance corridor } Roadway access to interstate network } Make other improvements at the existing Port, similar to Alternative.

December 13, 2016





Alternative Cost Comparison (in \$2016 Millions)									
Key Item		Alternative 2B		Alternative 2C		Alternative 3		Alternative 4	
ney nem	1	WHS River	WHS Land		Riveredge		Edgemoor		
Property Acquisition	-			-		-		-	
Berth/Yard/Buildings									
Dredging		-	\$	33.3	S	87.3	\$	18.5	
Berth Structure	\$	674.8	\$	118.1	\$	118.1	\$	118.1	
Yard/Earthwork	\$	103.7	\$	56.8	\$	157.1	\$	16.7	
Buildings	\$	2.3	\$	2.3	\$	10.2	\$	10.2	
Demolition		-		-		-	\$	28.2	
Civil Infrastructure	S	76.0	S	94.7	S	103.1	\$	110.0	
Internal Access Road/Gate/Rail									
Access Rd/Infrastructure		-		-	\$	87.2		-	
Gate	\$	2.2	\$	2.2	\$	4.1	\$	4.1	
Rail	\$	3.6	\$	3.6	\$	4.9	\$	1.8	
Permitting/Design/CM	\$	80.6	\$	31.8	\$	50.0	\$	32.1	
Infrastructure Subtotal	\$	943.1	\$	342.8	\$	622.0	\$	339.8	
Equipment									
Reefer & Scales	\$	31.6	\$	31.6	S	31.6	\$	31.6	
Cranes/Yard Eq.	\$	119.4	\$	119.4	\$	228.8	\$	119.4	
Alternative Total	\$	1,094.1	\$	493.8	\$	* 882.4	\$	** 490.8	

December 13, 2016





Chemours Edgemoor Property

Property and Assets

Located on the banks of the Delaware River in New Castle County, Delaware, this property offers a significant redevelopment opportunity in the vibrant greater Philadelphia-Wilmington market. The 112 acre industrial parcel is located north of the City of Wilmington in the Edgemoor section of New Castle County.

Location:	104 Hay Road New Castle County, DE
Region:	Greater Philadelphia, Southern New Jersey and Delaware Region
Acreage:	112 total acres; ~87 developable
Zoning:	Heavy Industrial
Access:	Excellent Interstate 495 access, including dedicated highway exit
Rail :	Norfolk Southern line Close proximity to Edge Moor yard
Deep Water:	Delaware River frontage Close to the Port of Wilmington.
Utilities:	Significant available capacity

December 13, 2016





Edgemoor Chemours Property







Edgemoor Chemours Property







Edgemoor Chemours Property



Secretary's Update



Excellence in Transportation

Every Trip. Every Mode. Every Dollar. Everyone.

Every Trip

• We strive to make every trip taken in Delaware safe, reliable and convenient for people and commerce.

Every Mode

• We provide safe choices for travelers in Delaware to access roads, rails, buses, airways, waterways, bike trails, and walking paths.

Every Dollar

• We seek the best value for every dollar spent for the benefit of all.

Everyone

• We engage and communicate with our customers and employees openly and respectfully as we deliver our services.

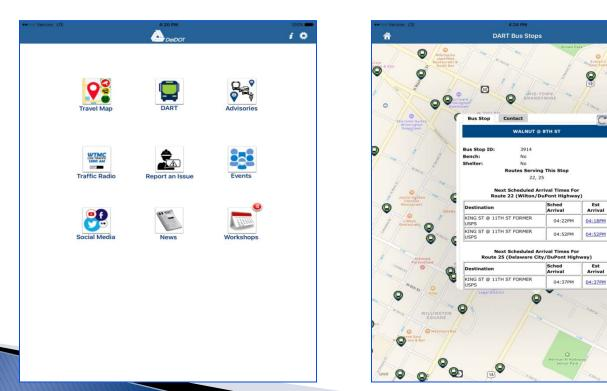
Highlights of Innovations in the Coming Year

- Diverging Diamond Interchange
- Accelerated Bridge Construction
- DMV on the Go and Online Services
- CTF Mapping Enhancement
- Advancements in DelDOT App
 DART





DART Real Time Bus Information on DelDOT Mobile App





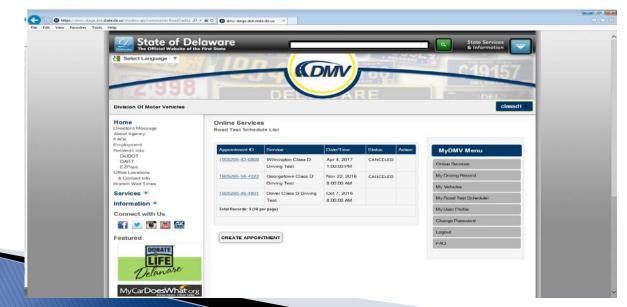
0



DMV Online Road Test Scheduler


<u>https://services.dmv.de.gov/mydmv.ejs?command=Ro</u> adTestScheduleList


Citizen Dashboard of Test Status



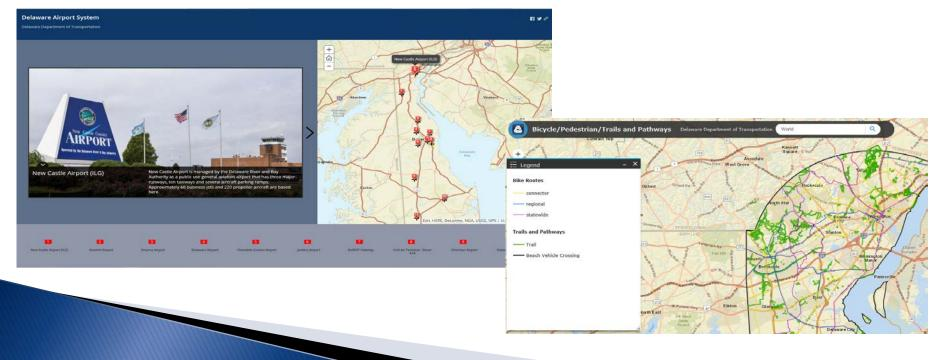


121



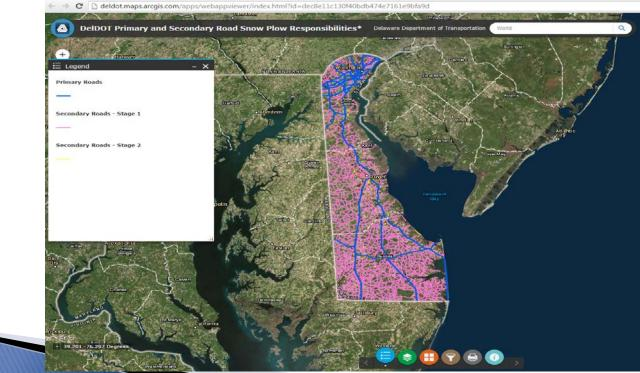


Gateway Interactive Maps



DelDOT Innovation in Action

DelDOT Snow Plow Responsibilities



I-95 Corridor Coalition Mileage Based User Fee Pilot

- Submitted \$2.98M grant proposal
- DelDOT (lead state), PA, CT, NH, VT
- Key "win" themes
 - Geographic diversity
 - Multi-state approach tests national feasibility
 - Estimating out-of-state usage
 - Explore varying per-mile rates (e.g., urban/rural, EPA rating)
 - Highlighting role of DMVs
 - Coordination / partnership with toll agencies
 - Positioned to raise public awareness
 - 🗸 Actual pilot



LEGEND

- States participating in planning (component 1) and focused pilot (component 2)
- States participating in planning only (partial)

Project Vision, Goals and Objectives

Objective: Lay the foundation for a viable mileage-based MBUF approach for funding transportation improvements and enable a smooth transition from the current gas tax to this more sustainable and user-based funding source

	Goals	Objectives					
Ĩ	1. Address regional issues	• Create a low risk environment to address cross state-issues.					
	necessary for national adoption and implementation of MBUF	• Balance the unique needs of each state within a multi-state framework.					
	2. Increase public acceptance of MBUF	• Educate the public about transportation revenue challenges and the MBUF solution.					
		• Demonstrate the ease of use and viability of MBUF.					
		Address privacy concerns.					
		Address equity issues.					
	3. Create a low-cost framework to administer MBUF	• Identify cost-saving opportunities (e.g., standards) through a multi-state approach.					
		• Address legislative barriers to MBUF implementation.					
		• Include DMV and other key stakeholders (e.g., tolling).					
		Include the private sector.					



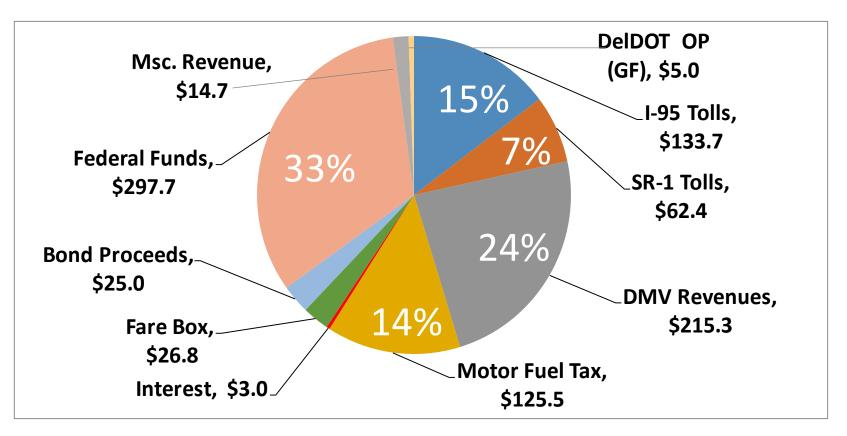
US 301 Project Overview



Proposed FY18 Budget

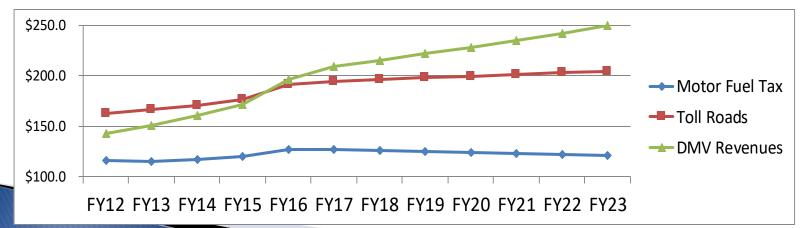


FY2018 – Sources of Funds – \$909.1M (in millions)



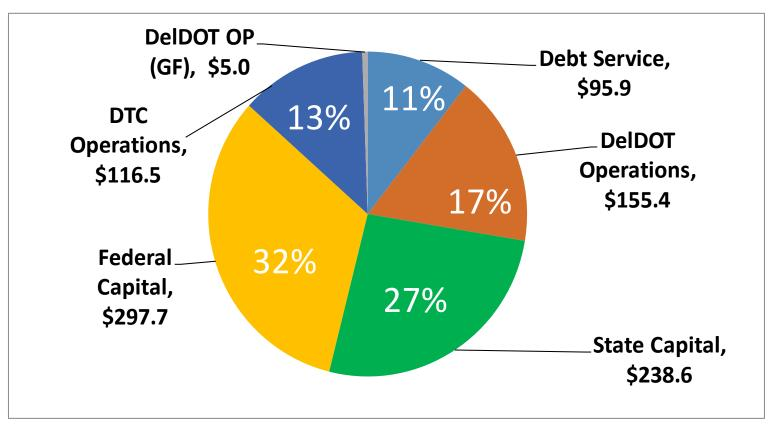
Trust Fund Revenues

						Forecasted – September 2016 DEFAC						
Revenues	FY12	FY13	FY14	FY15	FY16	FY17	FY18	FY19	FY20	FY21	FY22	FY23
Motor Fuel Tax	115.9	115.0	116.9	119.6	126.5	126.5	125.5	124.5	123.5	122.5	121.5	120.5
Toll Roads	162.0	166.3	170.0	176.1	191.0	194.4	196.1	197.8	199.5	201.2	202.9	204.5
DMV Revenues	142.7	150.5	160.3	171.0	196.7	209.0	215.3	221.7	228.3	235.2	242.2	249.5
	420.6	431.8	447.2	466.7	514.2	529.9	536.9	544.0	551.3	558.9	566.6	574.5

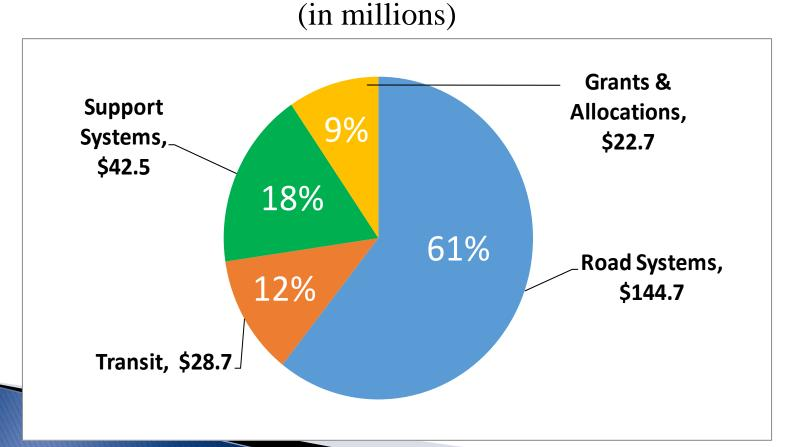


FY2018 – Sources of Funds – \$909.1M





FY2018 – State Capital Categories – \$238.6M



Review of Public Comments from CTP Hearing



Proposed FY 18 Capital Program

- Increase in State of Good Repair
 - Paving Program
 - Bridge Preservation
 - I–95 Bridge Deck
 - Corrugated Metal Pipes
- Increase in ADA Improvements
- Community Transportation Funds
- Municipal Street Aid



CTP Hearing Summary

- Coordinated with the Wilmington Metropolitan Area Planning Council, Dover/ Kent Metropolitan Planning Organization, Salisbury Wicomico MPO, and Sussex County
 Highlighted New Projects Added to 6 year CTP
- Specific Project Information

CTP Hearing Summary

- New Castle County August 31, 2016
 - 16 attendees
 - 1 written comments
 - 3 statements via the official transcript
- Kent County September 19, 2016
 - 16 attendees
 - 4 written comments
 - 0 statements via the official transcript
- Sussex County September 28, 2016
 - 33 attendees
 - 11 written comments
 - 0 statements via the official transcript

CTP Hearing Comment Summary

New Castle County

- Invest in all modes including port expansions, rail and airports. Developers should pay for road improvements.
- Extend Marc service to Newark. Passenger rail to Ocean City MD using the Delmarva Secondary freight line. Increase DTC service to Kennett Square
- Comment to fix bridge 1 216.
- Support funding for the Newark to Wilmington Bike project

CTP Hearing Comment Summary

Kent County

- Concerns about impacts of the Camden Bypass project on neighborhoods
- Property owners wanting to be involved in the Camden Bypass Projects
- Positive comments for the Kenton Road Project
- Comment of support for the NE Front Street Interchange Project in Milford

CTP Hearing Comment Summary

Sussex County

- Support for the Millsboro Bypass Project
- General comment on maintenance of signs and ditches
- Comment on Legion Road closure
- Focus on expanded transit
- Concerns with turning movement on SR24 and SR9
- Continued investments on alternative transpiration modes
- Desire for SR1 and Cave Neck to be constructed prior to SR1 and SR16
- Request to add Kings Highway to the Capital Transportation Plan



CTP Path Forward

- Based on the public comment process DelDOT is not recommending any changes to the proposed plan, however we will use the comments received in the development of the specific projects
- Continued refinement of the spend plan based on project schedules
- Present any modifications or changes prior to the meeting in February
- Plan Adoption by COT by March 1, 2015

Questions & Comments

