
# COT Meeting December 15, 2015

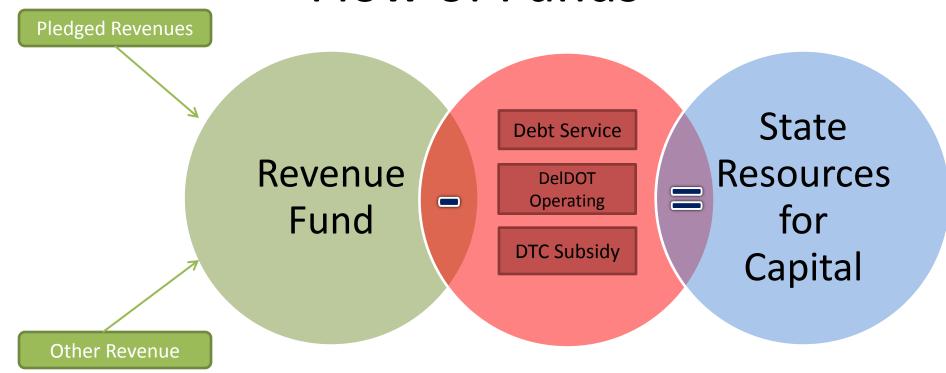
# Agenda

- Approval of the Agenda
- Approval of the Minutes
- Secretary's Briefing
- CTP Hearing Summary
- CTP Path Forward

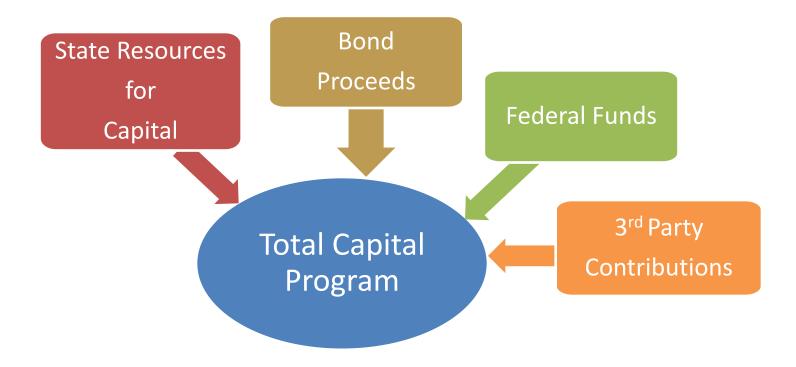
Financial Update



#### Flow of Funds

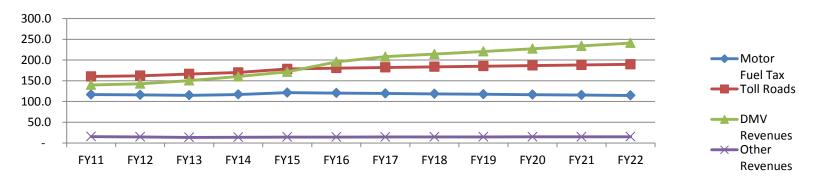


# Components of the Capital Program



#### **Trust Fund Revenues**

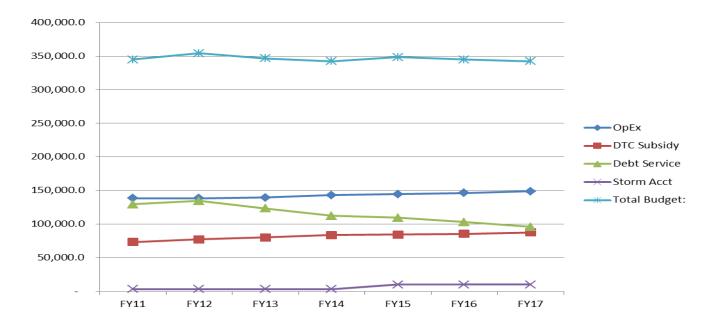
|            |       |       |       |       |       | Forecasted |       |       |       |       |       |       |
|------------|-------|-------|-------|-------|-------|------------|-------|-------|-------|-------|-------|-------|
| Revenues   | FY11  | FY12  | FY13  | FY14  | FY15  | FY16       | FY17  | FY18  | FY19  | FY20  | FY21  | FY22  |
| Motor Fuel |       |       |       |       |       |            |       |       |       |       |       |       |
| Tax        | 116.6 | 115.9 | 115.0 | 116.9 | 119.7 | 120.3      | 119.4 | 118.4 | 117.5 | 116.5 | 115.6 | 114.6 |
| Toll Roads | 160.3 | 162.0 | 166.3 | 170.0 | 176.2 | 180.6      | 182.1 | 183.7 | 185.2 | 186.7 | 188.1 | 189.7 |
| DMV        |       |       |       |       |       |            |       |       |       |       |       |       |
| Revenues   | 140.1 | 142.7 | 150.5 | 160.3 | 171.0 | 195.6      | 208.1 | 214.3 | 220.7 | 227.3 | 234.1 | 241.1 |
| Other      |       |       |       |       |       |            |       |       |       |       |       |       |
| Revenues   | 15.4  | 14.5  | 13.4  | 13.9  | 14.2  | 14.3       | 14.4  | 14.5  | 14.6  | 14.7  | 14.8  | 14.9  |
|            | 432.4 | 435.1 | 445.2 | 461.1 | 481.1 | 510.8      | 524.0 | 530.9 | 538.0 | 545.2 | 552.6 | 560.3 |



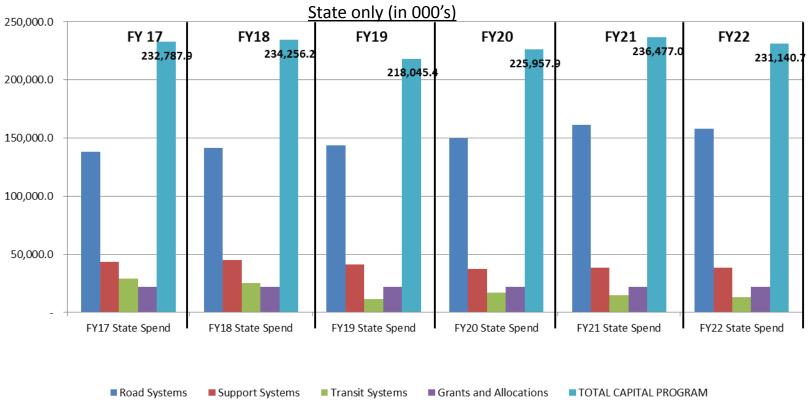
# **Operating Budget History**

|                 |           |           |           |           |           | Requested |
|-----------------|-----------|-----------|-----------|-----------|-----------|-----------|
| Budgeted        | FY12      | FY13      | FY14      | FY15      | FY16      | FY17      |
| OpEx            | 138,540.6 | 139,514.5 | 143,005.4 | 144,605.5 | 146,369.6 | 148,749.0 |
| DTC Subsidy     | 77,515.7  | 80,337.0  | 83,878.8  | 84,453.3  | 85,420.6  | 87,827.6  |
| Debt Service    | 134,647.0 | 123,476.4 | 112,297.9 | 109,433.1 | 103,111.6 | 95,918.0  |
| Storm Acct      | 3,277.4   | 3,277.4   | 3,277.4   | 10,000.0  | 10,000.0  | 10,000.0  |
| Total Budget:   | 353,980.7 | 346,605.3 | 342,459.5 | 348,491.9 | 344,901.8 | 342,494.6 |
| W/O Storm Acct: | 350,703.3 | 343,327.9 | 339,182.1 | 338,491.9 | 334,901.8 | 332,494.6 |
|                 | •         | •         | •         | •         | •         | •         |

|                |      |        |        |        |        | Requestea |
|----------------|------|--------|--------|--------|--------|-----------|
| % Change       | FY12 | FY13   | FY14   | FY15   | FY16   | FY17      |
| OpEx           | 0.0% | 0.7%   | 2.5%   | 1.1%   | 1.2%   | 1.6%      |
| DTC Subsidy    | 5.4% | 3.6%   | 4.4%   | 0.7%   | 1.1%   | 2.8%      |
| Debt Service   | 3.9% | (8.3%) | (9.1%) | (2.6%) | (5.8%) | (7.0%)    |
| Storm Acct     | 0.0% | 0.0%   | 0.0%   | 205.1% | 0.0%   | 0.0%      |
| Total Budget:  | 2.6% | (2.1%) | (1.2%) | 1.8%   | (1.0%) | (0.7%)    |
| W/O Storm Acct | 2.7% | (2.1%) | (1.2%) | (0.2%) | (1.1%) | (0.7%)    |



#### FY 17-22 by Appropriation/Program





# Fixing America's Surface Transportation (FAST) Act

# **Key Provisions**

- Fast Act provides five year transportation legislation, includes provisions to ensure bill is fully paid for
- Increased investment, 15.1% annual growth from current \$40.3 to \$46.4 billion by FY 2020
- Longest duration of a surface transportation bill in over a decade will provide increased stability to our federally funded program

# Financial Impact to Delaware

- FAST Act provides every state a 5.1% increased in formula funding in FY 2016
  - Increase of 5.1% from our FY 2016 Annual apportionment increases on average \$15 million per year (\$163M FY16 to \$187M FY20)
  - \$75M over 5 year bill

# Project Impact

- FAST Act continues the following programs:
  - National Highway Performance Program (NHPP)
    - Use of funding on non-NHS bridges
  - Surface Transportation
  - Congestion Mitigation & Air Quality (CMAQ)
  - Highway Safety Improvement Program (HSIP)

- FAST Act **new** initiatives:
  - National Freight Program
  - Nationally Significant Freight and Highway Projects Program

# **Additional Impacts**

- Focus on Accelerated Project Delivery
  - Builds upon MAP-21's improvements to project delivery process
    - Impacts to the environmental review process
    - Provisions to help eliminate duplication of effort
- Increased Transparency
- FTA 5340 Funding Retained



#### New US 301 Mainline Toll Project





# US301 Sources and Uses of Funds

| Sources of Funds Debt Financing                |             |
|--|-------------|
| U.S. 301 Project Revenue Bond Proceeds         | 234,314,846 |
| CIB Par Amount                                 | 212,535,000 |
| Net Premium                                    | 21,779,846  |
| TIFIA Loan Proceeds                            | 211,235,000 |
| Total Proceeds from Toll Revenue Bonds & TIFIA |             |
| Loan   | 445,549,846 |
| 2010 0 10 10 10                                | 405 000 000 |
| 2010 GARVEE Bond Proceeds                      | 125,000,000 |
| Preliminary Engineering                        | 33,373,000  |
| Right of Way                                   | 73,692,000  |
| Construction - Advance Utilities Relocations   | 0.500.000   |
| (FY 2012 - 2016)                               | 3,500,000   |
| Construction - Utilities Contingency           | 1,435,000   |
| Construction - Advance CE (PS&E to             | 4 000 000   |
| NTP)(FY 2016 Spend) / Contingency              | 4,000,000   |
| Construction - Roadway                         | 9,000,000   |
| TTF  | 11,816,000  |
| Project Planning                               | 8,666,000   |
| Preliminary Engineering                        | 2,847,000   |
| Right of Way                                   | 87,000      |
| Construction - Advance Utility Relocation      |             |
| (FY 2011)                                      | 216,000     |
| FHWA   | 53,528,000  |
| Preliminary Engineering                        | 32,348,000  |
| Right of Way                                   | 21,180,000  |
| Total  | 635,893,846 |

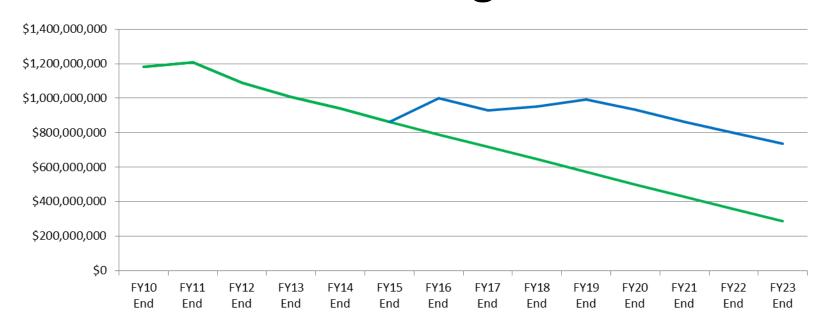
#### TIFIA LOAN

- Loan Closed 12/03/2015, Interest accrues as funds are drawn
- Matures 35 years from construction completion (12/1/53)
- Interest rate is 30 Year US Treasury at closing (2.94%)
- Interest capitalized through 6/1/23
- Current interest paid from net revenues beginning 12/1/23
- Principal amortization begins 6/1/28
- Maximum Loan Amount \$211,350,000

#### US301 TOLL REVENUE BOND

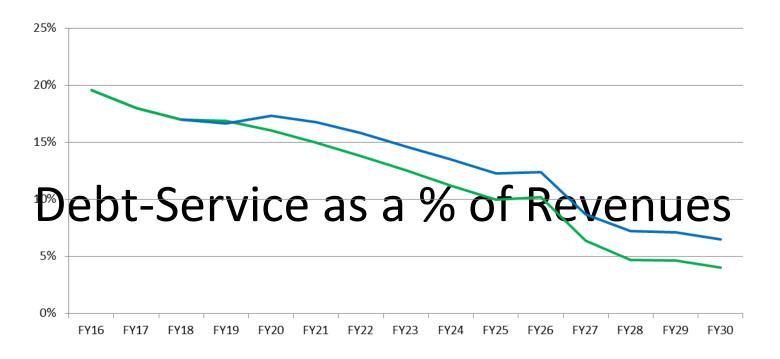
- 40 Year Term Revenue Bonds
- Rated AA- and A1 by Standard & Poor's and Moody's
- Total Proceeds \$234,314,846 (PAR Amount \$212,535,000)
- True Interest Cost (TIC) 4.266%
- Bond interest capitalized through 6/1/2019
- First Interest Payment is 12/1/2019 from revenues
- First principal Payment is 06/1/2021 from revenues

# **Outstanding Debt**

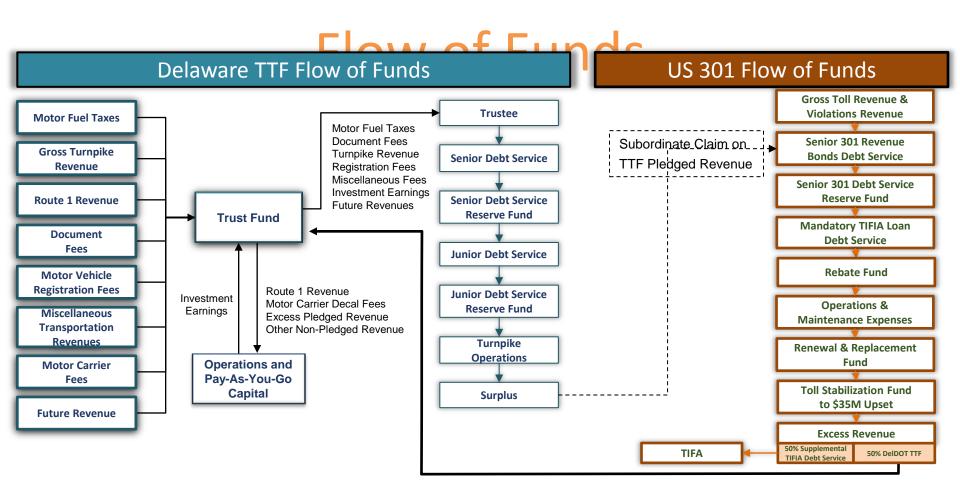


Senior Revenue Bonds Total with US301

US301 Toll Revenue Bonds \$212.5M, Principal Payments Start FY21 TIFIA Loan Draws Start FY18, Principal Payments Start FY26



Senior Revenue Bonds Total with US301



#### US301 Forecasted Performance

| REVENUES                     |                     |
|------------------------------|---------------------|
| Toll Revenue (FY2019 - FY205 | \$<br>1,515,150,000 |
| Violation revenue            | \$<br>20,700,000    |
| TOTAL REVENUE                | \$<br>1,535,850,000 |

| EXPENSES                    |                            |                 |
|-----------------------------|----------------------------|-----------------|
| Toll Bond Debt-Service      | \$                         | (495,660,125)   |
| TIFIA Loan Debt-Service     | \$                         | (412,071,643)   |
| (NOTE: excess revenue paydo | vns will decrease this num | ber)            |
| US301 Operations & Mainten  | nce \$                     | (204,680,000)   |
|                             | \$                         | (1,112,411,768) |
| AVERAGE COV                 | RAGE RATIO 1.46X           |                 |
|                             |                            |                 |
| US301 Capital Expenditures  | \$                         | (45,399,000)    |

| EXCESS REVENUES                   |                   |    |              |
|-----------------------------------|-------------------|----|--------------|
| EXCESS REVENUE at 100% FORECAST   |                   |    | 397,888,232  |
| (RESERVE) Toll Stabilization Fund |                   |    | (35,000,000) |
|                                   |                   | \$ | 362,888,232  |
| 50% Excess to TIFIA loan Paydown  |                   |    | 94,356,092   |
| TIFIA Loan paid off in 2046       |                   |    |              |
| 50% Excess to TTF                 |                   | \$ | 233,532,140  |
| After 2046 TTF recieves 100% of   | f excess revenues |    |              |
| Refund Reserve to TTF             |                   |    | 35,000,000   |
| TOTAL to TTF                      |                   | \$ | 268,532,140  |

- US301 will be selfsupporting.
- Excess Revenue generated for the TTF = \$268.5M
- High Confidence Level Rated at AAand A1

# **CTP Hearing Summary**

# **CTP Hearing Summary**

- Coordinated with the Wilmington Metropolitan Area Planning Council, Dover/ Kent Metropolitan Planning Organization and Sussex County
- Provided Information on HB140 New DelDOT Funding
- New Projects Added to 6 year CTP
- Specific Project Information

# **CTP Hearing Summary**

- New Castle County August 24, 2015
  - 35 attendees
  - 3 written comments
  - 5 statements via the official transcript
- Kent County September 1, 2015
  - 30 attendees
  - 1 written comments
  - 0 statements via the official transcript
- Sussex County September 24, 2015
  - 110 attendees
  - 49 written comments
  - 16 written comments (via www.sussexcountyde.gov)
  - 8 statements via the official transcript

- New Castle County
  - 1 request for the SR986 and US40 Interchange
  - 2 comments wanting improved transit service between Newark and Wilmington
  - 3 comments on improved bike facilities
  - 1 comment on a proposed land use

- Kent County
  - New Projects were well Received
    - Camden Bypass North
    - Camden Bypass South
  - General interest in US13 Widening Project
  - Verbal comments we very positive concerning projects moving forward

- Sussex County
  - Received several comments through Sussex County on the proposed land use on Gills Neck Road
  - Received 33 written comments on the SR1 New Road
     Connector mixed viewpoints
  - Received 13 comments on the proposed Overbrook
     Towne Center This is a land use/zoning issue with the county

- Sussex County (cont.)
  - Received several comments concerning the congestion on SR24
  - 1 comment on the need to widen US404
  - A few comments on the need for better planning/coordination between DelDOT and Sussex County.

# SR1 New Road Connector



# **CTP Path Forward**

#### **CTP Path Forward**

- Refinement of the Spend Plan Based on Project Schedules
- DEFAC December Forecast
- Present any modifications or changes prior to the meeting in February
- Plan Adoption by COT by March 1, 2015

# Thank You!